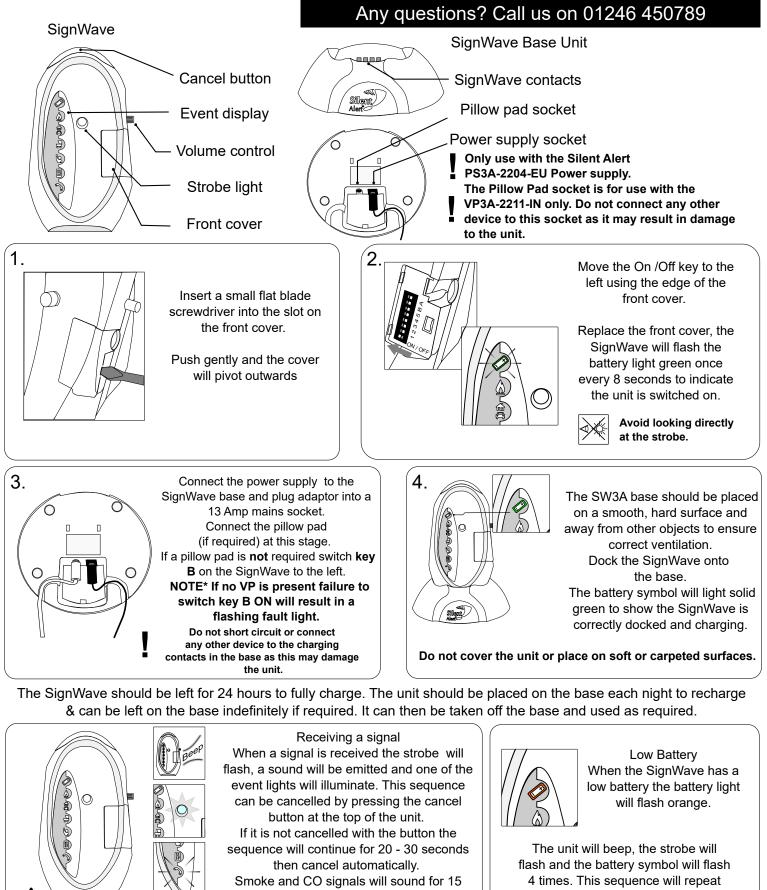
Quick start guide SW3A-2208-EU SignWave receiver





WARNING! Do not place the SignWay directly next to your ear. Loud noises can damage your hearing.

minutes unless cancelled as required by British standards. Turn the control clockwise to increase volume or anticlockwise to decrease.

every 15 minutes until the SignWave is placed on its charging base.

WARNING! Your device and its accessories are not toys. They may contain small parts. Keep them out of the reach of small children.

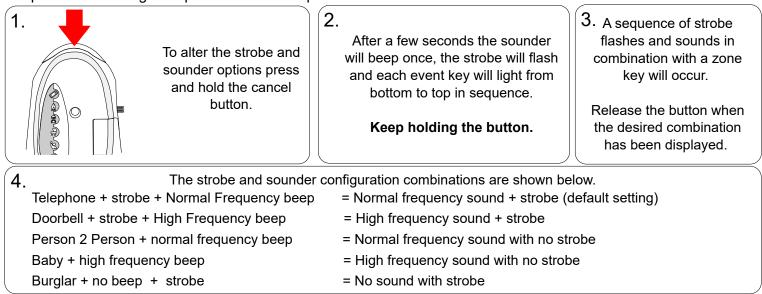
Advanced settings SW3A-2208-EU SignWave receiver



Any questions? Call us on 01246 450789

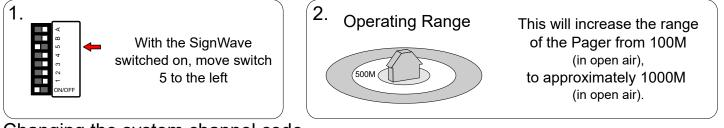
Strobe and sounder options.

It is possible to change the pitch of the sound produced and deactivate both the strobe and sounder.



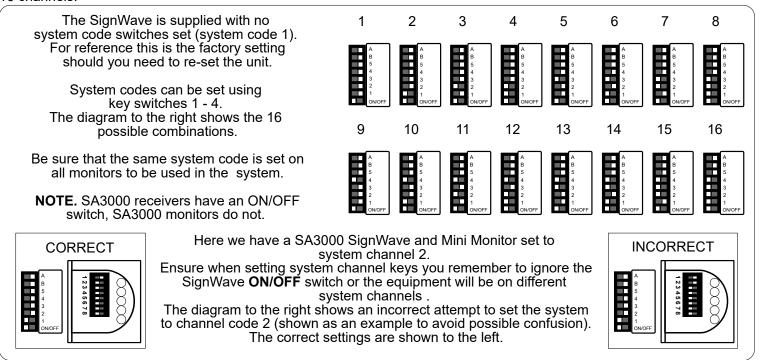
Increasing system range

It is possible to increase the range of the system.



Changing the system channel code

NOTE. In most cases it is not necessary to change the system code. However, when one or more systems are in close proximity, system codes can be used to avoid interference from other SA3000 systems using up to a maximum of 16 channels.







Do not immerse the SW3A in water or any other liquid.



Do not disassemble.